# **C&K CR Series Round Single Pole Specialty Rocker Switches**

### Features/Benefits

- Round actuator and body
- Nice styling
- Multiple illuminated versions available
- IP65 splash proof rubber boot option



### Typical Applications

- Appliances, small and large
- Office equipment
- Computers and peripherals
- Audio/Video equipment
- RoHS compliant



### **Specifications**

CONTACT RATING:

UL: 16 AMPS @ 125 VAC, 10 AMPS @ 250 VAC. VDE µ T85: 16 AMPS @ 125 VAC, 10 AMPS @ 250 VAC. ELECTRICAL LIFE: 10,000 make and break cycles at full load.

INSULATION RESISTANCE:  $10^8 \Omega$  min.

DIELECTRIC STRENGTH: 1,500 VRMS @ sea level. OPERATING TEMPERATURE: -20°C to + 85°C

#### **Materials**

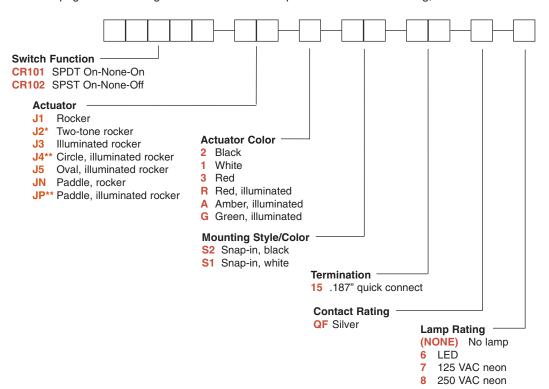
HOUSING AND ACTUATOR: 6/6 nylon (UL94V-2), matte finish. ILLUMINATED ACTUATOR: Polycarbonate, matte finish. CENTER CONTACTS: Silver plated, copper alloy. END CONTACTS: Silver plated AgSn0<sub>2</sub>ln0<sub>3</sub>. ALL TERMINALS: Silver plated, copper alloy.

NOTE: For the latest information regarding RoHS compliance, please go to: www.ittcannon.com/rohs.

**NOTE**: Specifications and materials listed above are for switches with standard options. For information on specific and custom switches, consult Customer Service Center.

#### **Build-A-Switch**

To order, simply select desired option from each category and place in the appropriate box. Available options are shown and described on pages H–83 through H–86. For additional options not shown in catalog, consult Customer Service Center.



- Refer to table on page 85 for actuator options.
- \*\* VDE rating for JP: 10 A @ 125 VAC / 6 A at 250 VAC.



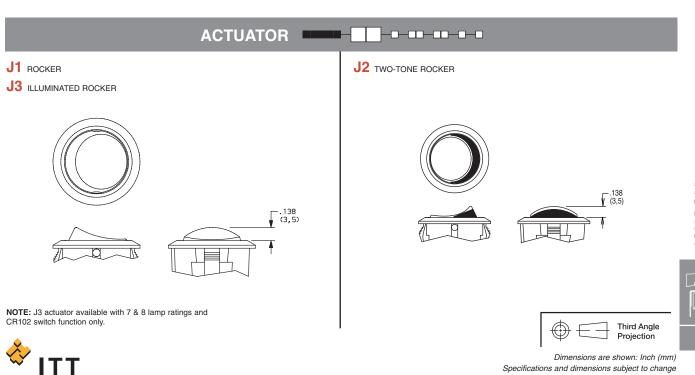


# C&K CR Series

# **Round Single Pole Specialty Rocker Switches**

# SWITCH FUNCTION

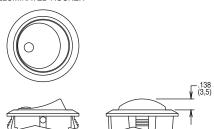
	SWITCH FUNCTION		CONNECTED TERMINALS					
				4			4	
NO. POLES	MODEL NO.	C&K ı	C&K marking on opposite side		C&K marking on opposite side			SCHEMATIC
	CR101	ON	NONE	ON				1 2 3
	CR102	ON	NONE	OFF	2-3	N/A	2-1	OR For 7 & 8 Illuminated Versions
SP	OHIOZ	O.V		OH	2-3		2-1	2 +
			.906 DIA. (\$\psi_23,0) .079 .2,0) .079 .559 .14,2)	3030 (0,8) (8, -280 (7,1)	1.3	780 DIA. (Ø19,8)	086 DIA. (\$\phi_2\$, 2)	



# **Round Single Pole Specialty Rocker Switches**

# ACTUATOR ——————————

J4 CIRCLE, ILLUMINATED ROCKER



**NOTE:** Available with CR102 switch function and 7 & 8 lamp ratings only.

J5 OVAL, ILLUMINATED ROCKER

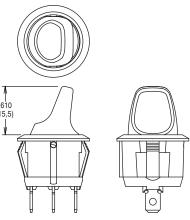


(3,5)

**NOTE:** Available with CR102 switch function and 6 lamp rating only.

JN PADDLE, ROCKER

JP PADDLE, ILLUMINATED ROCKER



NOTE: JP actuator available with CR102 switch function and 7 & 8 lamp ratings only.

### **ACTUATOR COLOR**

OPTION CODE	ACTUATOR COLOR		
2	BLACK		
1	WHITE		
3	RED		
R	RED, ILLUMINATED		
Α	AMBER, ILLUMINATED		
G	GREEN, ILLUMINATED		

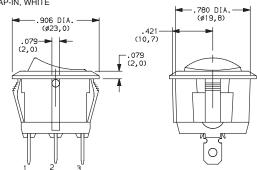
OPTION CODE	ACTUATOR COLOR			
	TOP	BOTTOM		
1	WHITE	RED		
2	WHITE	BLACK		
3	RED	WHITE		
4	BLACK	WHTE		
5	BLACK	RED		

J2 actuator only

# **MOUNTING STYLE/COLOR**

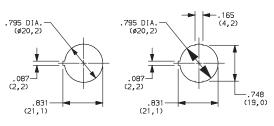
\$2 SNAP-IN, BLACK

\$1 SNAP-IN, WHITE



#### PANEL MOUNTING

----



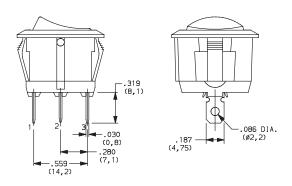


Dimensions are shown: Inch (mm) Specifications and dimensions subject to change



# **TERMINATION**

15 .187" QUICK CONNECT



# **CONTACT MATERIAL**

OPTION	RoHS	RoHS	CONTACT AND	RATINGS		
CODE	COMPLIANT *	COMPATIBLE *	TERMINAL MATERIAL			
QF	YES	YES	SILVER	POWER	16 AMPS @ 125 VAC; 10 AMPS @ 250 VAC ® <b>\$\\$\\$</b> ®	

<sup>\*</sup> Note: See Technical Data section of this catalog for RoHS compliant and compatible definitions and specifications.

## LAMP RATING

(NONE) NO LAMP

6 LED RATING @ 10 mA V<sub>f</sub>=1.85V

**7** 125 VAC 33kΩ NEON

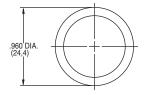
8 250 VAC 150kΩ NEON

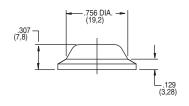
NOTE: Lamp rating for J3 actuator option.

## **ACCESSORIES**

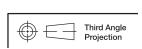
H-86

377C00000 IP65 SPLASH PROOF RUBBER BOOT









Dimensions are shown: Inch (mm) Specifications and dimensions subject to change